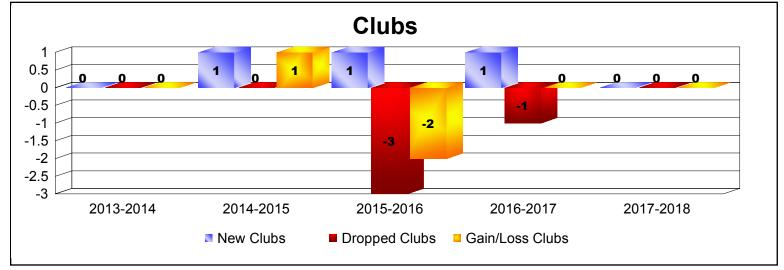
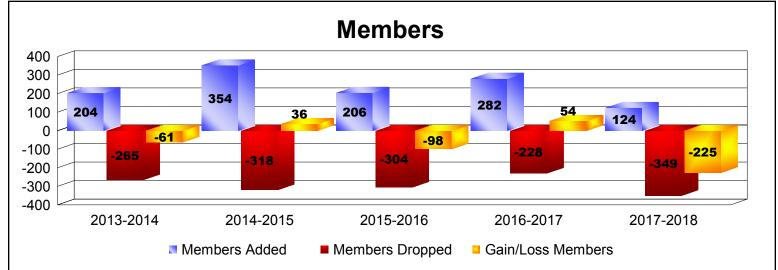
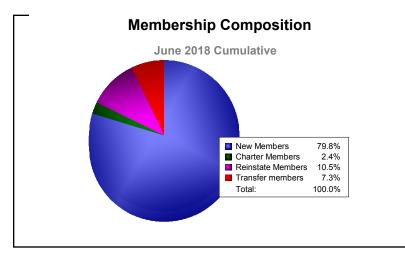
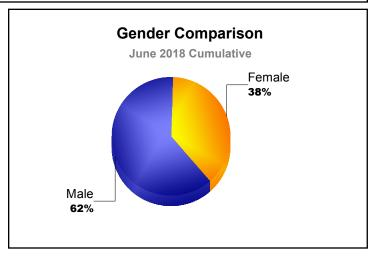
District 51 O As of June 2018 Cumulative

Year	New Clubs	Dropped Clubs	Gain/ Loss Clubs	New Members	Charter Members	Reinstate Members	Transfer Members	Total Member Added	Total Members Dropped	Gain/ Loss Members
2013-2014	0	0	0	193	1	6	4	204	-265	-61
2014-2015	1	0	1	217	22	113	2	354	-318	36
2015-2016	1	-3	-2	170	26	7	3	206	-304	-98
2016-2017	1	-1	0	237	30	14	1	282	-228	54
2017-2018	0	0	0	99	3	13	9	124	-349	-225
Average	1	-1	0	183	16	31	4	234	-293	-59







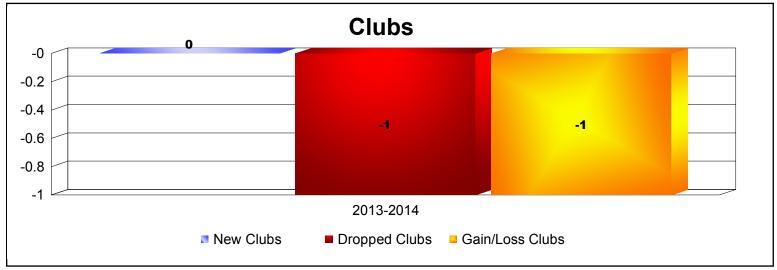


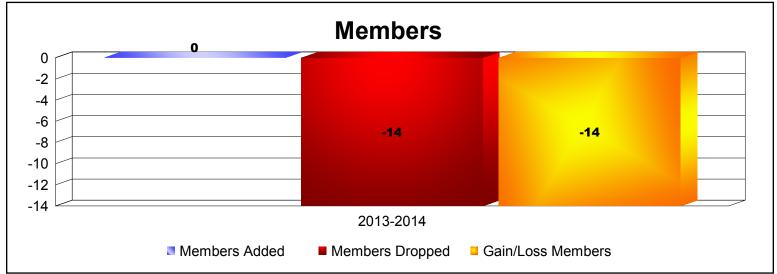
MBR0065 Page 1 of 2 8/27/2018 9:21:35AM

District 51 O

As of June 2018 Cumulative

Year	New Clubs	Dropped Clubs	Gain/ Loss Clubs	New Members	Charter Members	Reinstate Members	Transfer Members	Total Member Added	Total Members Dropped	Gain/ Loss Members
2013-2014	0	-1	-1	0	0	0	0	0	-14	-14
Average	0	-1	-1	0	0	0	0	0	-14	-14









MBR0065 Page 2 of 2 8/27/2018 9:21:35AM